#### Difference in difference

#### INFO/STSCI/ILRST 3900: Causal Inference

31 Oct 2023

At the end of class, you will be able to:

1. Study effects of policies in a spooky setting: when there is no matching control unit Card, D., & Krueger, A. B. (1994). Minimum Wages and Employment: A Case Study of the Fast-Food Industry in New Jersey and Pennsylvania. The American Economic Review, 84(4), 772-793.

### Economic theory

When the minimum wage rises, how might employment change?

## Economic theory

When the minimum wage rises, how might employment change?

employees cost more

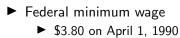
## Economic theory

When the minimum wage rises, how might employment change?

- employees cost more
- employers might get by with fewer employees

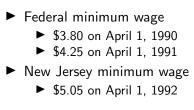
## The setting

#### The setting



▶ \$4.25 on April 1, 1991

## The setting



NJ introduces a high minimum wage. How would you study the effect on employment? Source: Wikimedia

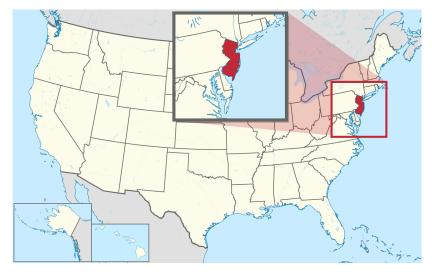




Photo by James Loesch - https://www.flickr.com/photos/jal33/49113053632/ CC BY 2.0, https://commons.wikimedia.org/w/index.php?curid=87207834



Photo by James Loesch - https://www.flickr.com/photos/jal33/49113053632/ CC BY 2.0, https://commons.wikimedia.org/w/index.php?curid=87207834



Photo by James Loesch - https://www.flickr.com/photos/jal33/49113053632/ CC BY 2.0, https://commons.wikimedia.org/w/index.php?curid=87207834







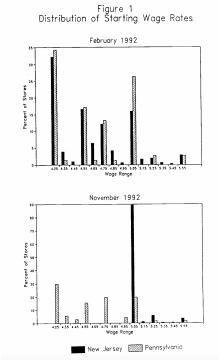
Phone interview: Feb-Mar 1992 before minimum wage rose Nov-Dec 1992 after minimum wage rose



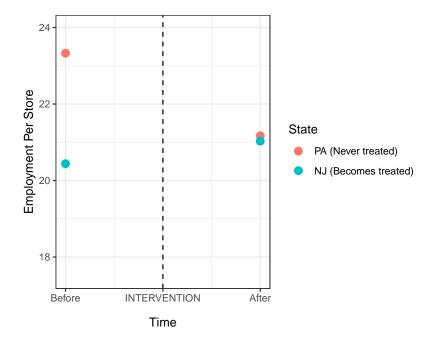
Phone interview: Feb-Mar 1992 before minimum wage rose Nov-Dec 1992 after minimum wage rose

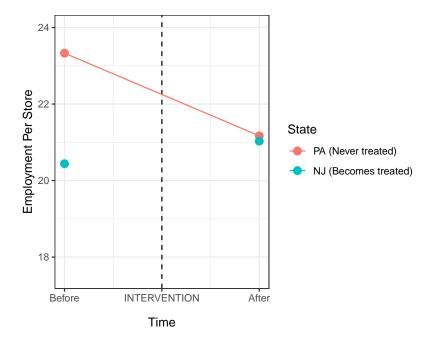
Recorded: How many full-time equivalent employees?

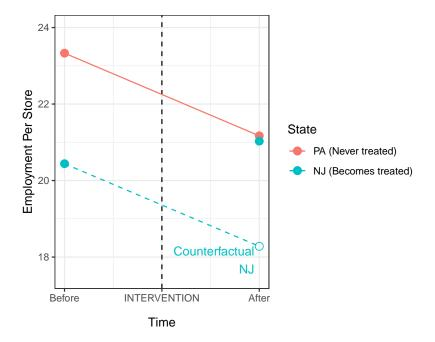
Did starting wages rise in NJ?

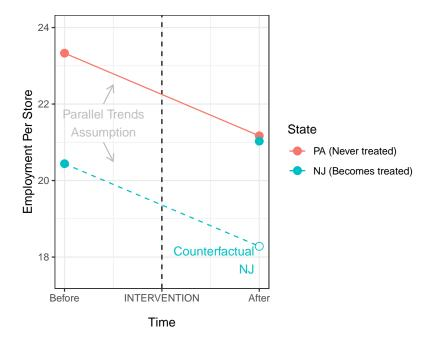


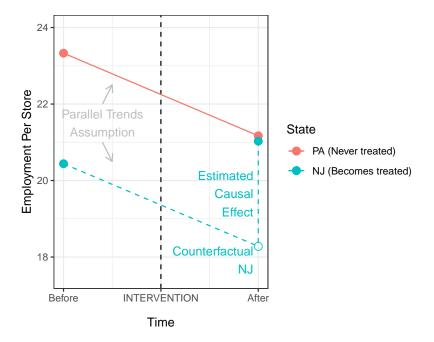
How did employment change?











Variable	Stores by state		
	PA (i)	NJ (ii)	Difference, NJ – PA (iii)
1. FTE employment before, all available observations	23.33	20.44	-2.89
	(1.35)	(0.51)	(1.44)
2. FTE employment after, all available observations	21.17	21.03	-0.14
	(0.94)	(0.52)	(1.07)
3. Change in mean FTE employment	-2.16	0.59	2.76
	(1.25)	(0.54)	(1.36)

"Contrary to the central prediction of the textbook model of the minimum wage,...we find no evidence that the rise in New Jersey's minimum wage reduced employment at fast-food restaurants in the state."

Card & Krueger 1994, p. 792

- ► simple study
- ► well-executed
- upended conventional wisdom

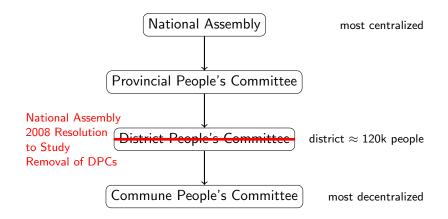
- ► simple study
- well-executed
- upended conventional wisdom

Decades of papers followed suit. Here is one.

Malesky, E. J., Nguyen, C. V., & Tran, A. (2014). The impact of recentralization on public services: A difference-in-differences analysis of the abolition of elected councils in Vietnam.

American Political Science Review, 108(1), 144-168.

Does government work better when it is centralized or decentralized?



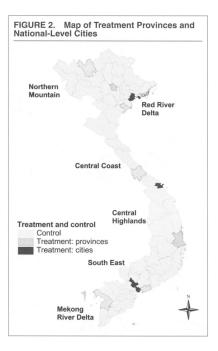
Input from social scientists

1. Enough treated units to study

- 1. Enough treated units to study
- 2. Sampling stratified by region

- 1. Enough treated units to study
- 2. Sampling stratified by region
- 3. Sampling stratified by
  - city versus rural
  - Iowland versus highland
  - midland versus inter-nationally bordered land

- 1. Enough treated units to study
- 2. Sampling stratified by region
- 3. Sampling stratified by
  - city versus rural
  - Iowland versus highland
  - midland versus inter-nationally bordered land
- 4. Sampling stratified by socioeconomic and public administration performance



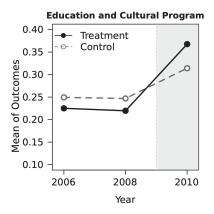
Vietnam Household Living Standards Survey Reports by each local commune by commune leaders

- ▶ 2006 and 2008: Before DPC abolition
- ► 2010: After DPC abolition

One outcome we will examine:

Is there the following project in the commune?

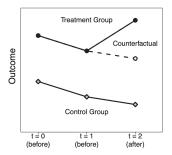
Investment on culture and education



Screenshot of re-analysis by Egami & Yamauchi 2023, Fig 3

#### Difference in difference

When no control unit is comparable to a treated unit, we might assume a control unit and treated unit share the same trend in the potential outcome under control



At the end of class, you will be able to:

1. Study effects of policies in a spooky setting: when there is no matching control unit